

Virtual Attendee Hub® Attendee Guide

Accessing the Virtual Event

When you are ready to access the congress, click the **Go to Atendee hub** button found either in an email or on the congress website.



Logging In

After clicking the link to go to the virtual event, you will be prompted to log in. After entering your first name, last name, and email address, a verification code will be sent to your email and cell phone, if there's a phone number on file.

Enter in the code to access the event.

4th All Africa Postharvest Congress and Exhibition (4TH AAPHCE)
Log in
First name
Last name
Email address
Almost done! Check your phone and email for the verification code.
Verification code
Log in
Didn't receive a code? Try again. You might not be registered for this event. If that doesn't sound right, check your email for your event confirmation.
Copyright 2023

Retrieving Your Verification Code


If you did not receive your verification code, please consider the following:

- Ensure you are entering the same email you registered with for the event.
- Check spam and junk folders for the email with the verification code.
- The email or text with the verification code should be triggered in less than a minute.
- If you still do not receive the verification code, contact the Event Planner.
- Once you're logged in, you will stay logged into the event for 24 hours if you accept website cookies.

Navigating the Virtual Event

My Event Page

This is the homepage of the virtual event. You will be able to view live and upcoming sessions, featured sponsors or exhibitors, and basic event details.



You can click into an individual session or exhibitor straight from this page. Additionally, you can access the event website by clicking the 'Visit event website' link.

You also can reference the Home Page Attendee Guide for more specific navigation.

All Sessions Page

This tab lists all the sessions you can attend in chronological order. The page will appear in the time zone of the event by default, but you can adjust the times to the time zone you are viewing in for ease of use.

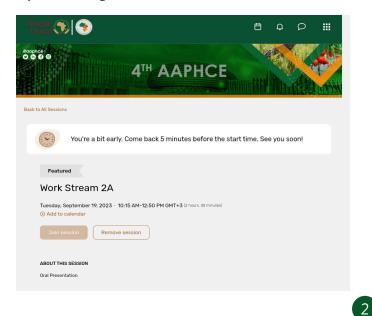
Click on the session name to access the content of the session. You also can add or remove sessions from your personalized schedule on this page.

African 💽 🌚 🗄	Ģ	Q	
Session List Q I Filters Tuesday. September 19. 2023 10:15 AM			
Featured 10:15 AM - 12:50 PM GMT+3 Work Stream 2A About this session Oral Presentation • Virtual session 1:30 PM		Join sessi Remove	on
Featured 1:30 PM - 5:00 PM GMT+3 Instant Andela Hall Official Open Geostion Three vert will commence with welcome remarks from H.E. Amb Josef's Sacko, Commissioner, which will last for 10 minutes. Following that, sponsors/partners will give their goodwill messages, which will last for 3-5 minutes each. Representatives from sponsoring organizations that are slotted for keynote presentations will give their About this session Pmany Bession • Virtual session		Join sessi Remove	on
Wednesday, September 20, 2023			

My Sessions Page

Here, you'll see your personalized schedule based on the sessions you are registered for.

Join the sessions from this page by clicking the session name or the 'Join session' button. You can remove sessions from your schedule on this page if you no longer wish to attend.



Exhibitors Page


On this page, you can view all the exhibitors for the event. Click an exhibitor's name to access information about them and their virtual booth. Exhibitors are tagged based on whether they have a virtual meeting available for you to join or are an event sponsor.

All exhibitors are listed in alphabetical order but are searchable and can be filtered based on the type of exhibitor you'd like to view more information about.

African 🕥	•	Ö	Ģ	Q	
Exhibit Search by exhibitor	Filters				
CBUHLER	Buhler Group © A7			PLATI	NUM
CARISCA President Marchan	CARISCA © A8				
We have a set of the s	Food and Agriculture Organization (FAO)		♥ STR	ATEGIC PART	NER
285 Comment of the Social Andre	Government of Netherlands			PLATIN	NUM

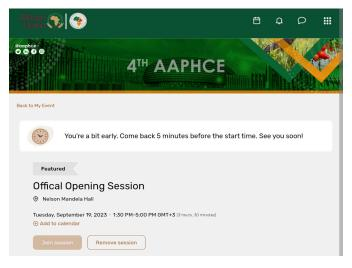
Sponsors Page

This page lists all event sponsors at their specific tiers. You can also see if the individual sponsors have virtual meeting rooms. Click a sponsor's name to be taken to their page and access information about them.



Accessing a Session

When it is time for you to join a session, click the name of the session or the 'Join session' button to get to the session page.



On the session page, you can view a description of the session, speaker details, and any session documents that were shared. If you are viewing the sessions before it begins, you can add that session to your personal calendar.

If the session is live, you can see all the questions being asked during that session. When you are ready to join, select the 'Join Session' button, which will open the video player for you.

Asking a Question

If you are in a session that is accepting Q&A, select the 'Ask a question' button to open a text box. You can ask the question anonymously or include your name.

la di secondari	
Ask a question	
	250 characters remainin

You also have the option to upvote other attendees' questions.



Joining a Session

Select the 'Join Now' button when you are ready to access the content. If the session is a livestream session, then a video will pop open and you will be able to view the content.

If you are viewing the session during the time it is aired, you can pause the content, but it will not hold your place. If you are watching a recording, you can pause and play the video like usual.

If the session is collaborative, the 'Join Now' button will prompt a Zoom window to open.


Click	Open Zoom Meetin	ngs on the dialog	shown by your brows
	If you don't see a d	ialog, click Laune	ch Meeting below.
	6	Launch Meeting	
	Deathree 7	oom Client installed? Do	and and block
	Don't have 2	oom Caent Installed / Do	whitead Now

Select 'Open Zoom Meeting' or join via your browser. This will open a Zoom meeting, where the host of the meeting will determine if you can unmute or turn your camera on.

Accessing an Exhibitor Virtual Booth

By clicking an exhibitor's name on the Exhibitor Page, you will have access to their virtual booth. This page has information about the exhibitor, ways to connect with them via social media, and ability to join their virtual meeting room if they have one. You can also see and files or links the exhibitor has included.

If attendee has a virtual meeting room, you can click 'Join Virtual Meeting' and a Zoom meeting will open.



If you would like more information about the exhibitor, you can select 'Contact us' to send them a message.

us
s a message and let us ut.
250 characters remaining
Send message

Attendee Support

If you need assistance, please contact the Event Planner. You can access their information by clicking 'Visit event website' or 'View your registration' on the event home page. Once on the event website, click 'Contact us.'

